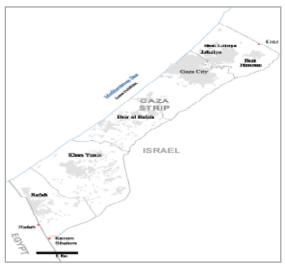
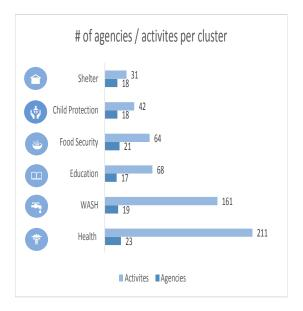
## GAZA STRIP: WHO DOES WHAT (AS OF 04 SEPTEMBER 2014)



60 Agoncies	m	7	*		4	( o
69 Agencies	17	21	23	18	19	18
ACF		•			•	
ANERA		•	•	•	•	
Arab Quality Development						•
Ard El Insan			•			
Catholic Relief Services Center of Mind and Body Medecine	•			•		•
CHF					•	
COOPI	•					
Culture and Free Thought Association						•
Dan Church Aid (DCA) GIZ	•	•			•	•
EducAid	•				-	•
Global Communities (CHF)		•		•		
GVC					•	
Handicap International			•			
HelpAge International ICRC		-	-	•		
International Medical Corps					-	•
locc		•		•		
Islamic Relief - France				•		
Islamic Relief - Palestine		•	•	•	•	
Maan Development Center  MDM France		•		•	•	•
Medical Aid for Palestinians (MAP)			•	•		
medico international			•			
Médicos del Mundo (MDM Spain)			•			
Mercy Corps		•		•	•	•
Ministry of Social Affairs				•		
MSF/France Near East Council of Churches(NECC)			•			
Norwegian Church Aid	•					
Norwegian People's Aid	•					
NRC	•			•		
Oxfam GB					•	
Oxfam Italia & UAWC Oxfam Italy		•			•	
Palestine Trauma Center						•
PCDCR						•
PMRS			•			
PPTA			•			
PRCS Palestinian Working Women Society for Development				•	•	•
PARC		•			•	
PHG					•	
PU-AMI		•		•	•	
Qatar Charity		•				
Qattan Center For The Child Relief International	•					•
Save Children International	-	•	•	•	•	•
SAWA						•
Secours Islamique France - Gaza Strip		•	•			
Tamer Institute						•
Theatre Day Productions (TDP)	•					
Tommoh Association UAWC	•	•				•
UNDP	•					
UNESCO	•					
UNFPA			•			
UNICEF	•		•	•	•	
UHWC United Palestinian Appeal (UPA)			•			
UNRWA		•		•	•	
USAID			•			
War Child Holland						•
Welfare Association	•	•	•	•	•	
WFP & Oxfam GB		•				
WFP & UNRWA WHO		•	•			
World Food Programme		•			•	
World Vision	•	•				

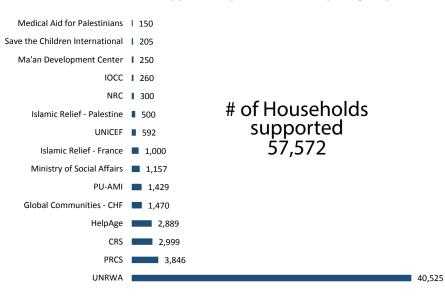
On 7 July 2014, a humanitarian emergency began in the Gaza Strip, following a severe escalation in hostilities involving intense Israeli aerial and navy bombardment and Palestinian rocket firing. The humanitarian impact of these hostilities occurred against a backdrop of heightened vulnerability and instability in Gaza. The scope of damage and destruction incurred during the recent escalation is unprecedented in the Gaza Strip. Humanitarian partners, through the cluster system, have been scaling up their responses to reach people in need and carrying out rapid needs assessment to better understand and respond to the full scope of needs. This 'Who does What and Where' snapshot illustrates the different activities undertaken by humanitarian actors per cluster.

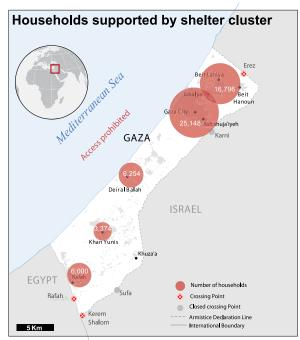




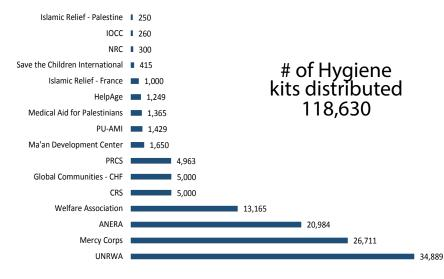


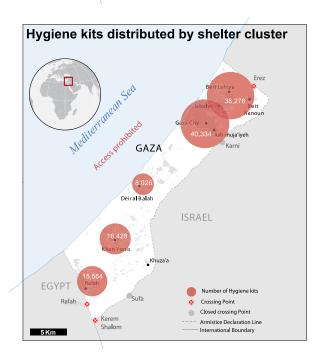
#### # of households supported by shelter cluster per agency





#### # of hygiene kits distributed by shelter cluster members





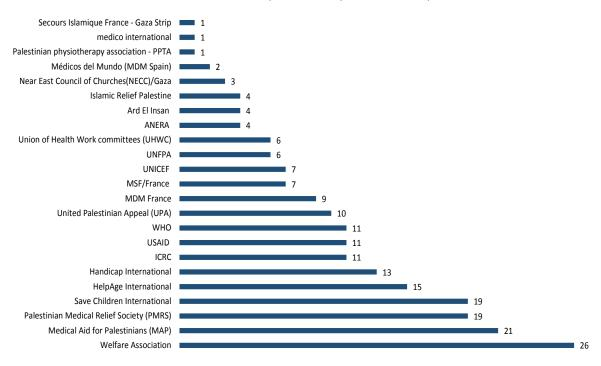
 $NFI\ Household\ kit\ includes\ at\ least\ one\ of\ the\ following\ and\ is\ varying\ from\ one\ partner\ to\ another:$ 

- 1. Two mattresses and 4 blankets.
- 2. 4 mattresses.
- 3. One kitchen set.
- 4. Gas cylinder and gas cooker.

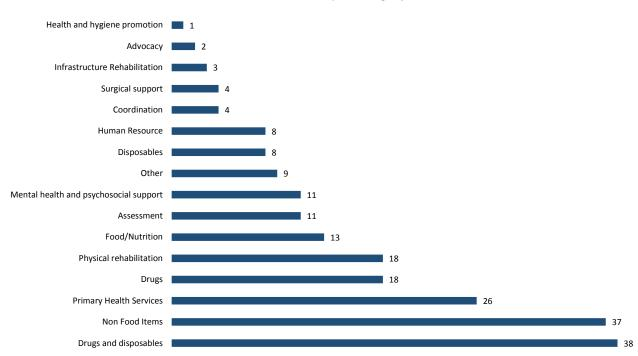


Agencies 23 Activities 211

#### # of activities implemented by health cluster partners

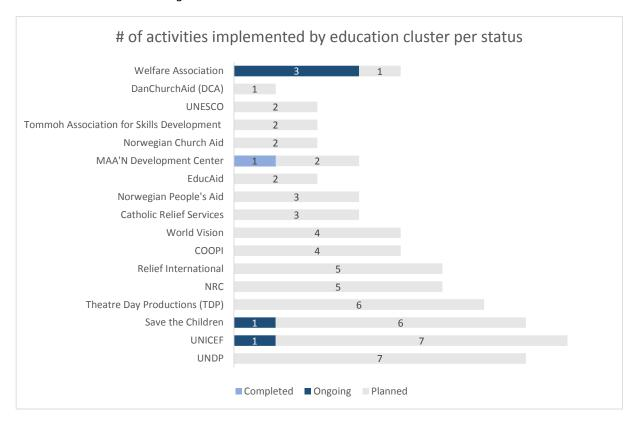


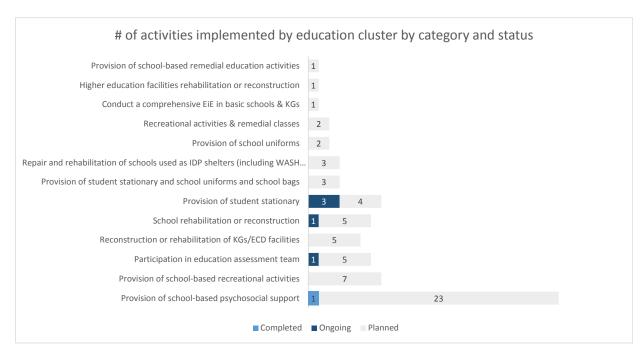
#### # of activities per category





Activities 68



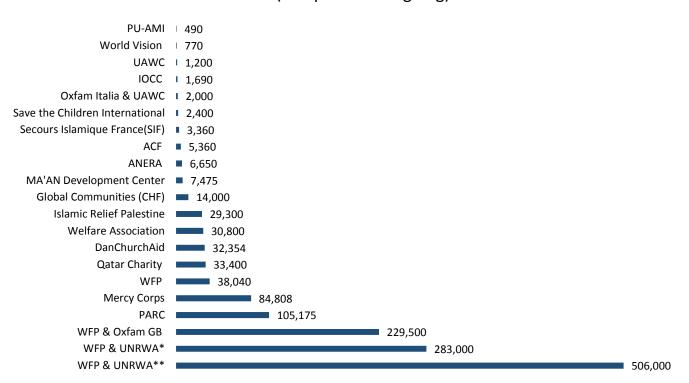


UNRWA is providing education services to about 231,514 students and will carry out PSS activities for all students and teachers. In addition, UNRWA will provide all students with stationery and textbooks.

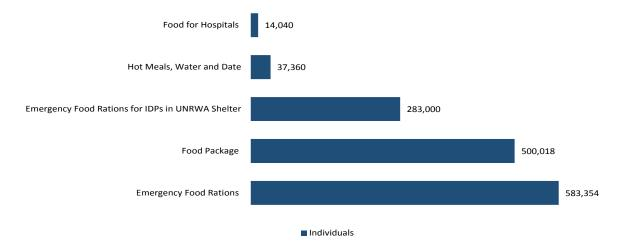


# of individuals benefited  $1,417,772^{***}$ 

# # of individuals who benefited from food security cluster members (completed & ongoing)



#### # of beneficiaries reached per category



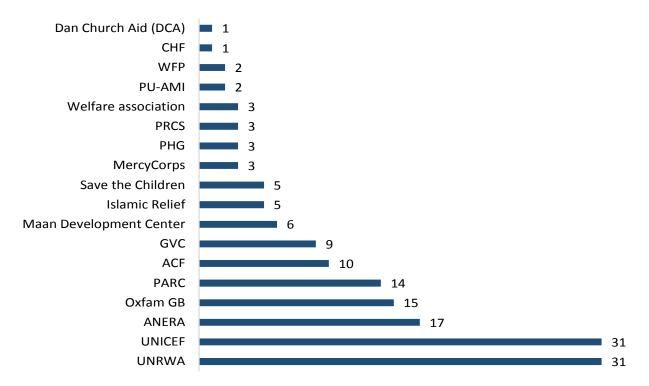
WFP & UNRWA\*: Emergency food rations for IDPs in UNRWA shelters.

WFP & UNRWA\*\*: Exceptional food distribution for all gaza strip population, who are not receiving regular food assistance from WFP or UNRWA.

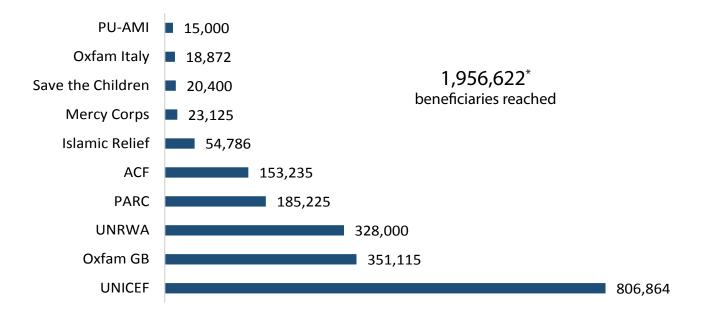
\*\*\*Some of the beneficiaries were reached more than one time during the reporting period.

Activities 161

## # of activities implemented by WASH cluster



### # of reached beneficiaries



<sup>\*</sup> Some of the beneficiaries were reached more than one time during the reporting period.



# 18 organizations implementing activities through 23 implementing partners

#### # of individuals reached



#### # of organizations per activity



<sup>\*</sup>The above Beneficiaries figures include members who report through the CPWG and are not inclusive of UNRWA's Community Mental Health Program

Creation date: 8 September 2014 Data sources: UN WASH, Food, Education, Health and Shelter and Protection clusters.

Feedback: ochaopt@un.org http://www.ochaopt.org opt.humanitarianreponse.info

The information presented in this info-graphic is activities reported by clusters since the beginning of the crisis in Gaza on the 7th of July. OCHA is working on collating information on humanitarian activities such as food delivery, maintenance of damaged water facilities, distribution of non-food items, medical support and etc.

\*Data on who does what is consolidated by the clusters based on preliminary information gathering and is subject to change overtime.